

Interior Doors All about the Details

There are many alternatives when it comes to choosing a new opening for your home. When you choose an Metrie EL & EL Interior Door it's all about the options.

Metrie EL & EL and our partners have come together to offer the most comprehensive line of Interior Door Units in the marketplace today. Choose from Simpson, Masonite, Trimlite or CoxUSA, who offer many styles and different species available in a size to best suit your individual needs.

We offer options to fit any budget and choosing one of our door designs is the first step in creating a beautiful doorway that can provide exactly the look you want for your home.

Metrie EL & EL understands that your home is a reflection of who you are. That's why we've designed a range of doors and glass options to help express a character that is undeniably yours.

Front Cover: Barn Door 180PLK (Page 4)





Frameless Glass Trolley Kit10










Interior Doors Barn Doors



Why Choose Metrie EL & EL **Premium Barn Doors?**

Each Metrie EL & EL barn door is built with authentic stile and rail construction by hand. They are built solid and authentic, putting them in a league of their own.

Full Sized Mulls

Our barn doors have center/cross mulls that are full thickness making sure that the stile meets flush at the stile and rail joints for a truly custom finish.

Deeper V-Grooves

Our V-Grooves are deeper than others. Because of this, the grooves accent the plank style and design.

Separate Panels

Distinct 3/4" edge glued panels. Creates a door that is timeless and beautiful.

Time Proven Beauty

Created with the care and craftsmanship, our barn doors are made to last.

Sizes Available:

Thickness: 1-3/8" Widths: 2/6, 3/0, 3/6 Heights: 6/8, 7/0, 8/0



KAL 181 (Knotty Alder)



All styles available in 3 Species







Primed MDF

Knotty Pine

Barn Door Hardware Also Available



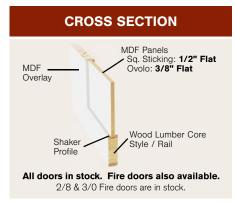




Premium Primed Square and Ovolo Sticking

Available 13/4," 3/4" flat panel, square only*









Vertical Grain Doug Fir Square and Ovolo Sticking

Traditional Craftsman Style

Clean & Simple Lines with 3/8" Flat Panels





White Lami Primed Shaker

Available 13/8," Square Sticking







Ultra Modern Series simple minimalist design



Ultra Modern Series Features:

- Solid Stainless Steel
- Powder Coated Black
- Maximum finished opening width: 48"
- Maximum door thickness: 1¾"
- One opening per track hardware kit
- Maximum track length available: 103"




Builders Seriesvour affordable solution



Builders Series Features:

- Maximum finished opening width: 96"
- Maximum door thickness: 13/4"
- Maximum door weight: 225 lbs.
- Black, Bronze, Silver are powder coated steel.
- One opening per track hardware kit
- Track lengths: 55", 67", 79", 91", 103"





Rustic Series

the authentic rustic look



Rustic Series Features:

- Powder coated steel finishes:
 Silver, Black, Rustic Brown,
 and Architectural Bronze
- Maximum door weight: 400 lbs.
- Maximum door thickness: 21/4"
- Bypass hardware kits available
- Decorative accent plates available in a variety of styles.
- Maximum track length available:
 8 ft.



Stainless Steel

clean modern lines



Stainless Steel Features:

- Solid stainless steel
- Brushed finish
- Maximum door weight: 400 lbs.
- Great for exterior or high moisture areas
- Maximum door thickness: 21/4"
- Bypass hardware kits available
- Maximum track length available: 8 ft.



Interior DoorsMasonite Molded Collection



FIND YOUR UNIQUE STYLE & TRANSFORM YOUR HOME

Masonite Classics... Series | Heritage... Series, Select... Series | West End Collection | Livingston...

Five distinct categories that make it easy to find the doors that match your unique style.

All our Masonite Molded doors are available as either Hollow Core or Safe 'N Sound options. SNS has a composite core effectively keeping sound transmission low (STC 28), so you can enjoy your peace and quiet.



Classics[™] Series

Finger Joint or Fiberboard Stiles, also available as bifold doors








Heritage® Series

Finger Joint Stiles, also available as bifold doors



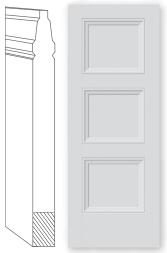
West End Collection®

Finger Joint Stiles



Livingston™

Finger Joint Stiles



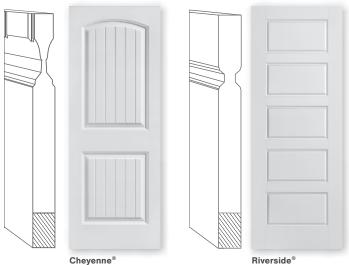
Livingston Smooth Only





Select[™] Series

Finger Joint Stiles, also available as bifold doors



Cheyenne® Smooth Only

Winslow





Decorative Interior Glass Doors Collection

Decorative Interior Glass Doors provide the perfect introduction into any room of your house. You choose the look, statement, style, and make your home "just perfect" for you.









Diffused White Lami

Pantry

1/2" Narrow Reed Mirror (2-sided)





Dividers Sliding Passage Door

The dividers sliding passage door is a system that can be mounted to a surface of a wall with no floor tracks required. The versatility of the sliding passage door system combines the functionality and safety of a trackless door system. The sliding passage door system is ideal for dividing small spaces and creating new and unique rooms such as a study, a retreat, a private nook and most often a master bedroom en suite - popular spaces in today's contemporary homes.

Panel Systems available in:

- Single Double
- Triple Quad

4 Standard Glass Options Available:

- Mirror Black Painted Glass
- White Lami Polar White

Offered In

4 Standard Frame Finishes:

- Black White
- Java Satin Aluminum

Maximum panel weight:

150 lbs.

Complies with ADA standards for push/pull force

Latches and pulls for privacy and passage applications

Simple To Install

MADE IN AMERICA



Sliding Closet Doors

The dividers sliding closet door combines the functionality of a standard closet door with the aesthetics of a contemporary wardrobe door. This system can be mounted under a header or to a ceiling. Concealed bottom rollers adjust to accommodate out of square openings. This quality closet door system uses ball bearing twin wheel top guides for smooth operation and ball bearing bottom rollers with internal gears that provide a maximum height adjustment of 7/8".

All the same features as the Dividers Sliding Passage Door, as well as:

Choose from 4 decorative rail options:

- 2-lite 3-lite
- 4-lite 5-lite

Standard or ADA compliant track systems

Concealed bottom rollers adjust to accommodate out of square openings

200 lbs. maximum panel weight





INTERIOR SIMPSON FIR DOORS

IN STOCK

FRENCH DOORS

All French doors are stocked in Douglas fir or Redi-Prime* (as noted) with ½" SG, 1¾" thick, 6′8″ height unless otherwise noted. All Simpson interior doors carry a 10-year warranty.







EXPLORE OUR ONLINE TOOLS AT

SIMPSONDOOR.COM/DOORMAGINATION

TEST DRIVE A DOOR

■ GLASS TASTE TEST

WOOD SELECTOR





RAISED PANEL DOORS

All raised panel doors are stocked in Douglas fir with a ¾" double hip-raised panel, 1¾" thick, 6'8" height and widths as indicated. All Simpson interior doors carry a 10-year warranty.



44 3/4" Raised Panel



55 3/4" Raised Panel



66 3/4" Raised Panel



465 3/4" Raised Panel



43 BIFOLD



63 BIFOLD

FLAT PANEL DOORS

All raised panel doors are stocked in Douglas fir with a ¾" flat panel, 1¾" thick, ovolo sticking 6'8" height and widths as indicated. All Simpson interior doors carry a 10-year warranty.



20 3/8" Flat Panel



82 3/8" Flat Panel



30 3/8" Flat Panel



21 BIFOLD
1/2" Flat Panel



43 BIFOLD



33 BIFOLD
1/2" Flat Panel

SPECIAL ORDER AND CUSTOM DOORS

Simpson and Metrie EL & EL have partnered to bring in stock, special order and custom doors to the South West. So whatever your project needs are, Simpson can build the door to your exact specifications. Any Design. Any Size. Any Shape. Any Wood Species. To see how Simpson can help make your door dream come true, visit the Simpson Doormagination tools at simpsondoor.com/doormagination.











IT'S WHAT'S ON THE INSIDE THAT COUNTS

DISCOVER THE METRIE EL & EL DIFFERENCE

Doors set the mood for your style, comfort, and security. They give you the enhancement and curb appeal that puts your home over the edge. We take this very seriously at Metrie EL & EL as the driving force in all of our door offerings.

At Metrie EL & EL, we pride ourselves on finding the highest quality materials for installation in your home. Our Knotty Alder doors have the quality look, feel, and durability you have been searching for. Also with our ability to make any custom door and moulding design in a wide range of species, we are ready to make your home the truest version of your design style possible.

ENGINEERED STILES & RAILS

Engineered stiles and rails are sturdier and less susceptible to warping and bending in the life of a door. The appearance is the same as non-engineered stiles and rails, but the core is made up of multiple pieces of wood that improves the strength and durability.











Superior Alder | Arch Top 2-Panel Interior & Exterior Doors



Knotty Alder | Arch Top 2-Panel Interior & Exterior Doors



KA121 / KA002



KA121V / KA002V

Knotty Alder | 1-lite Clear Glass Interior Door



KA1501C 6'8", 8'0"

Knotty Alder | Shaker Interior Doors



8401 6'8", 8'0" ADA COMPLIANT



8402 6'8", 8'0" ADA COMPLIANT



KA325 6'8"

Knotty Alder | Square Top 2-Panel Interior & Exterior Doors



KA305 / KW300 6'8", 8'0"



KA305V / KA300V 6'8", 8'0"





KNOTTY & CLEAR PINE DOORS

- Real wood doors designed to accentuate any room.
- Featuring traditional & contemporary panel configurations.
- Stain or clear coat to complement your décor.
- Available as a Bifold and Fire Door.
- Also available as Clear Pine (no knots)



4 Panel6'8"
also available in Clear Pine



6 Panel also available in Clear Pine



2 Panel V-Groove



2 Panel Arch Top V-Groove







LOUVER, PLANTATION LOUVER & SHUTTER DOORS

Practical elements and classic designs make our Louver Doors and Bi-Folds ideal choices for air ventilation and visual inspiration between rooms.

- Quality louver construction for years of enjoyment
- Pre-sanded and ready to stain or paint to match your decor
- · Available in clear pine, primed pine, and primed MDF (in-stock availability varies by location)

Louver Doors

Available in Primed & Clear



Plantation Louver



Shutter Doors





Moulding & More

Ultralight MDF Mouldings & Boards

Domestic LDF Mouldings, Boards & T&G

Solid & Primed FJ Pine Mouldings

Redwood & VG Fir Mouldings

Hardwood Mouldings

(Cherry, Maple, Mahogany, Superior & Knotty Alder, Poplar, Oak, Walnut)

ValuFlex® Flexible Moulding (Manufactured at EL & EL)

Bodyguard. Protected Exterior Trimboard & Siding

MiraTEC. & Extira. Treated Exterior Composite Trim & Shutter Board

Interior & Exterior Door Jambs & Frames (Primed FJ & Solid Pine, Poplar, Engineered FG & VG Fir, Oak, Cherry, Alder, Mahogany, Walnut, Composite)

Weatherstrip, Flashing & Shims

Columns & Accessories

HB&G., Columns & Porch Systems

Fypon. Polyurethane Beams & Accessories (Raw & Prefinished)

Accessories

(Plinth Blocks, Rosettes, Base Corners)

Majestic Mantels® (Assembled at EL & EL) Pre-built Shelves, Surrounds & Pilaster Kits

Built-Up Pocket Door Frames (Assembled at EL & EL)

Boxed Pocket Door Frames (coxUSA & Johnson Hardware)

Eclisse. Steel Pocket Door Systems (Boxed)

Closet Material

(Shelving, Brackets, Poles, Edge Banding)

Doors – Interior & Exterior

(Pre-hanging Available)

Knotty Alder Doors

Masonite. Clear & Knotty Pine Doors

Primed MDF, Clear Pine Louver Doors & Bifolds

Masonite, Solid Core Hardboard Doors

Masonite. Moulded Panel Doors & Bifolds

Masonite. Fiberglass & Steel Exterior Doors (Pre-hanging & Pre-finishing available)

Simpson. Interior & Exterior Doors

Shaker Doors & Bifolds (Primed, VG Fir & Alder)

Trimlite, Decorative Glass

Barn Doors

(Knotty Alder, Knotty Pine & Primed MDF)

Barn Door Hardware (Rustic & Stainless Steel)

CoxUSA... Hardware Components

Commercial & Architectural Doors

RediFrame, & RediFlex, Steel Frames

Hollow Metal Doors & Frames

Lites & Louvers

arauco

























coxusa





UNPARALLELED SERVICE

NEXT DAY DELIVERY

INNOVATIVE SELECTION

EASY ORDERING

















